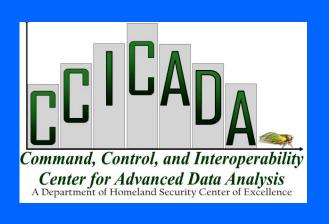
Meaningless Statements About Performance of Intelligent Machines in Emergency Management

Fred Roberts CCICADA Center, Rutgers University





Credit: <u>Toby Hudson</u>, wikimedia commons (no changes)

- •"Intelligent" machines are increasingly used in emergency management.
 - -Robots go into dangerous situations earthquake rubble or radioactive environments to move objects and rescue people.
 - -Robots clear debris after accidents and detonate bombs
 - -Robots are delivering medical supplies in COVID-19


contagion areas.



- •"Intelligent" machines are increasingly used in emergency management.
 - —Drones are increasingly used for situational awareness for law enforcement, e.g., in fires or gas leaks.
 - -Drones are used in COVID-19 surveillance for social distancing and mask wearing; and to spray disinfectant.
 - -Drones deliver supplies to officers in dangerous situations.



credit: commons.wikimedia.com, Mollyrose89



credit: Commons.wikimedia.org, www.seongnam.go.kr

- •"Intelligent" machines are increasingly used in emergency management.
 - -Unmanned vehicles can deliver equipment, supplies, food, etc. to a dangerous site.
 - -They have already been used that way in China during COVID.

-Unmanned vehicles can also help clear debris, do

excavations, fight fires, etc.

Robotic firefighting vehicle

- •This is not totally new.
- •Unmanned robotic machines were used during the Chernobyl disaster in 1986.
- •Radiation was too high for humans to enter.



- This vehicle is at the Chernobyl Remote Controlled Vehicle Park.
- Radiation levels prevented humans from working longer than 40 seconds.
- Robots were developed to do it but mostly didn't succeed as high radiation destroyed electronic parts.
- Most of the robots are still very radioactive.

credit: Commons.wikimedia.org, Clay Gilliland (no changes)

My Message

- "Measurement is the process by which numbers or symbols are assigned to attributes of entities in the real world in such a way as to describe them according to clearly defined rules." - Fenton and Pfleeger, Software Measurement
- •Message: Unless we are careful, statements using scales of measurement can be meaningless (in a precise sense).
- •That is specifically relevant to measuring the performance of intelligent machines used in emergency management.

Some Questions We Will Ask

- •A machine can complete one task three times as fast as another task.
- •Is this a meaningful conclusion?

Bomb disposal robot



credit: Commons.wikimedia.org, PvOberstein

Some Questions We Will Ask

•A robot is tested on a variety of tasks involving lifting objects and then on a variety of tasks involving moving objects – both critical in going into dangerous, disrupted environments.

•Is it meaningful to say that the average weight of items lifted is greater than the average weight of

items moved?

Credit: <u>Crispin Semmens</u>, wikimedia commons (no changes)

Some Questions We Will Ask

- •Two unmanned vehicles have to move an item from one location to another.
- •Is it meaningful to say that the path one vehicle takes is shorter than that of the other?

Credit: <u>Johnny Zoo</u> wikimedia commons

MEASUREMENT

•All of these questions have something to do with measurement.

•We will discuss applications of the theory of measurement to measurement in robotics and more generally for intelligent machines.





MEASUREMENT

- •Measurement has something to do with numbers.
- •The theory of measurement was developed by mathematical social scientists to put measurement on a firm mathematical foundation.
- •Think of starting with a set A of objects that we want to measure.
- •We shall think of a *scale of measurement* as a function f that assigns a real number f(a) to each element a of A (or more generally assigns a number f(a) in some other set B).
- •The representational theory of measurement gives conditions under which a function is an *acceptable scale* of measurement.
- •Formalized through study of homomorphisms from one relational system to another.

Outline

- 1. Theory of Uniqueness of Scales of Measurement/Scale Types
- 2. Meaningful Statements
- 3. Average Machine Performance
- 4. Normalized Performance Scores
- 5. Optimization Problems for Intelligent Machines
- 6. How to Average Scores
- 7. Meaningfulness of Statistical Tests

The Theory of Uniqueness

Admissible Transformations

•An *admissible transformation* sends one acceptable scale into another.

Centigrade → Fahrenheit Kilograms → Pounds

- •In most cases one can think of an admissible transformation as defined on the range of a scale of measurement.
- •Suppose f is an acceptable scale on A taking values in B.
- • Φ : $f(A) \to B$ is called an *admissible transformation of f* if Φ of is again an acceptable scale.

The Theory of Uniqueness

Admissible Transformations Φ

Centigrade \rightarrow Fahrenheit: $\Phi(x) = (9/5)x + 32$

Kilograms \rightarrow Pounds: $\Phi(x) = 2.2x$

- •A classification of scales is obtained by studying the class of admissible transformations associated with the scale.
- •This defines the *scale type*. (S.S. Stevens)

Some Common Scale Types

Class of Adm. Transfs.	Scale Type	<u>Example</u>
$\Phi(x) = \alpha x, \ \alpha > 0$	ratio	Mass
		Temp. (Kelvin)
		Time (intervals)
		Length
		Volume
		Loudness (sones)?

$$\Phi(x) = \alpha x + \beta$$
, $\alpha > 0$ interval Temp (F,C)
Time (calendar)

Some Common Scale Types

Class of Adm. Transfs.	Scale Type	<u>Example</u>
$x \ge y \longleftrightarrow \Phi(x) \ge \Phi(y)$		
Φ strictly increasing	ordinal	Preference?
		Hardness
		Grades of leather,
		wool, etc.
		Subjective
		judgments:
		cough, fatigue,
$\Phi(x) = x$	absolute	Counting

Outline

- 1. Theory of Uniqueness of Scales of Measurement/Scale Types
- 2. Meaningful Statements
- 3. Average Machine Performance
- 4. Normalized Performance Scores
- 5. Optimization Problems for Intelligent Machines
- 6. How to Average Scores
- 7. Meaningfulness of Statistical Tests

- •In measurement theory, we speak of a statement as being *meaningful* if its truth or falsity is not an artifact of the particular scale values used.
- •The following definition is due to Suppes 1959 and Suppes and Zinnes 1963.

<u>Meaningful</u> if its truth or falsity is unchanged after any (or all) of the scales is transformed (independently?) by an admissible transformation.

•A slightly more informal definition:

Alternate Definition: A statement involving numerical scales is *meaningful* if its truth or falsity is unchanged after any (or all) of the scales is (independently?) replaced by another acceptable scale.

•In some practical examples, for example those involving preference judgments or judgments "louder than" under the "semiorder" model, it is possible to have two scales where one can't go from one to the other by an admissible transformation, so one has to use this definition.

- •We will avoid the long literature of more sophisticated approaches to meaningfulness.
- •Situations where this relatively simple-minded definition may run into trouble will be disregarded.
- •Emphasis is to be on applications of the "invariance" motivation behind the theory of meaningfulness.

"A machine can complete task a three times as fast as task b."

•Is this meaningful?

Surveillance drone with camera



credit: Commons.wikimedia.org, Flying Eye

"A machine can complete task a three times as fast as task b."

- •Is this meaningful?
- •We have a ratio scale (time intervals).

$$f(a) = 3f(b).$$

•This is meaningful if f is a ratio scale. For, an admissible transformation is $\Phi(x) = \alpha x$, $\alpha > 0$. We want (1) to hold iff

(2)
$$(\Phi \circ f)(a) = 3(\Phi \circ f)(b)$$


•But (2) becomes

(3)
$$\alpha f(a) = 3\alpha f(b)$$

•(1) \longleftrightarrow (3) since $\alpha > 0$.

"After completing its task, the machine's temperature will be 2 per cent higher than it was at the beginning."

•Is this meaningful?



"After completing its task, the machine's temperature will be 2 per cent higher than it was at the beginning."

$$f(a) = 1.02f(b)$$

•Meaningless. It could be true with Fahrenheit and false with Centigrade, or vice versa.

In general:

•For ratio scales, it is meaningful to compare ratios:

$$f(a)/f(b) > f(c)/f(d)$$

•For interval scales, it is meaningful to compare intervals:

$$f(a) - f(b) > f(c) - f(d)$$

•For ordinal scales, it is meaningful to compare size:

"I weigh 1000 times what that elephant weighs."

•Is this meaningful?



- "I weigh 1000 times what that elephant weighs."
- •Meaningful. It involves ratio scales. It is false no matter what the unit.
- •Meaningfulness is different from truth.
- •It has to do with what kinds of assertions it makes sense to make, which assertions are not accidents of the particular choice of scale (units, zero points) in use.

Outline

- 1. Theory of Uniqueness of Scales of Measurement/Scale Types
- 2. Meaningful Statements
- 3. Average Machine Performance
- 4. Normalized Performance Scores
- 5. Optimization Problems for Intelligent Machines
- 6. How to Average Scores
- 7. Meaningfulness of Statistical Tests

- •Compare the performance of a machine on two groups of tasks to see which it is better at.
- •Data suggests that the average performance on tasks in the first group is higher than the average performance on tasks in the second group.
- •A robot lifts some items and moves some items.

•Average weight of items lifted is greater than average

weight of items moved.

•Is this meaningful?

Rescue robot

- •Compare the performance of a machine on two groups of tasks to see which it is better at.
- •f(a) is machine performance on task a
- •Data suggests that the average performance on tasks in the first group is higher than the average performance on tasks in the second group.

$$a_1, a_2, ..., a_n$$
 tasks in first group $b_1, b_2, ..., b_m$ tasks in second group

(1)
$$\binom{1}{n} \sum_{i=1}^{m} f(a_i) > \binom{1}{m} \sum_{i=1}^{m} f(b_i)$$

•We are comparing arithmetic means.

•Statement (1) is meaningful iff for all admissible transformations of scale Φ , (1) holds iff

(2)
$$\binom{1}{n} \sum_{i=1}^{n} (\Phi \circ f)(a_i) > \binom{1}{m} \sum_{i=1}^{m} (\Phi \circ f)(b_i)$$

$$i=1$$

- •If machine performance defines a ratio scale:
- •Then, $\Phi(x) = \alpha x$, $\alpha > 0$, so (2) becomes

(3)
$$(1/n) \sum_{i=1}^{n} \alpha f(a_i) > (1/m) \sum_{i=1}^{n} \alpha f(b_i)$$

- •Then $\alpha > 0$ implies (1) \longleftrightarrow (3). Hence, (1) is meaningful.
- •So this kind of comparison would work if we were comparing weights of objects lifted or moved.

- •Note: (1) is still meaningful if f is an interval scale.
- •For example, we could be comparing achieved temperatures f(a).
- •Here, $\Phi(x) = \alpha x + \beta$, $\alpha > 0$. Then (2) becomes $n \qquad m$ (4) $\binom{1}{n} \sum \alpha f(a_i) + \beta > \binom{1}{m} \sum \alpha f(b_i) + \beta$ $i=1 \qquad i=1$
- •This readily reduces to (1).
- •However, (1) is meaningless if f is just an ordinal scale.

- •Suppose that f(a) is measured on an ordinal scale, e.g., 5-point scale: 5=very good, 4=good, 3=neither good nor bad, 2=bad, 1=very bad.
- •In such a scale, the numbers may not mean anything; only their order matters.

Group 1: 5, 3, 1 average 3
Group 2: 4, 4, 2 average 3.33

•Conclude: average performance on group 2 tasks is higher.

- •Suppose that f(a) is measured on an ordinal scale, e.g., 5-point scale: 5=very good, 4=good, 3=neither good nor bad, 2=bad, 1=very bad.
- •In such a scale, the numbers may not mean anything; only their order matters.

Group 1: 5, 3, 1 average 3
Group 2: 4, 4, 2 average 3.33 (greater)

- •Admissible transformation: $5 \rightarrow 100, 4 \rightarrow 75, 3 \rightarrow 65, 2 \rightarrow 40, 1 \rightarrow 30$
- •New scale conveys the same information. New scores:

Group 1: 100, 65, 30 average 65 Group 2: 75, 75, 40 average 63.33

Conclude: average performance on group 1 tasks is higher.

- •Thus, comparison of arithmetic means can be meaningless for ordinal data.
- •Of course, you may argue that in the 5-point scale, at least *equal spacing* between scale values is an inherent property of the scale. In that case, the scale is *not* ordinal and this example does not apply.
- •Note: Comparing *medians* is meaningful with ordinal scales: To say that one group has a higher median than another group is preserved under admissible transformations.

- •Suppose each of *n* observers is asked to rate each of a collection of machines as to their performance on a given task.
- •Similarly if we judge the machines as to performance on *n* different criteria.
- •Let $f_i(a)$ be the rating of machine a on the task by judge i (under criterion i). Is it meaningful to assert that the average rating of machine a is higher than the average rating of machine b?

•Let $f_i(a)$ be the rating of machine a on a given task by judge i (under criterion i). Is it meaningful to assert that the average rating of machine a is higher than the average rating of machine b?

(1)
$$(1/n) \sum_{i=1}^{n} f_i(a) > (1/n) \sum_{i=1}^{n} f_i(b)$$

•Let $f_i(a)$ be the rating of machine a on a given task by judge i (under criterion i). Is it meaningful to assert that the average rating of machine a is higher than the average rating of machine b?

(1)
$$\binom{1}{n} \sum_{i=1}^{n} f_i(a) > \binom{1}{n} \sum_{i=1}^{n} f_i(b)$$

•If each f_i is a ratio scale, then we consider for $\alpha > 0$,

(2)
$$\binom{1}{n} \sum_{i=1}^{n} \alpha f_i(a) > \binom{1}{n} \sum_{i=1}^{n} \alpha f_i(b)$$

•Clearly, $(1) \leftrightarrow (2)$, so (1) is meaningful.

•If each f_i is a ratio scale, then we consider for $\alpha > 0$,

(2)
$$\binom{1}{n} \sum_{i=1}^{n} \alpha f_i(a) > \binom{1}{n} \sum_{i=1}^{n} \alpha f_i(b)$$

- •Clearly, $(1) \leftrightarrow (2)$, so (1) is meaningful.
- •Problem: $f_1, f_2, ..., f_n$ might have *independent units*. In this case, we want to allow independent admissible transformations of the f_i . Thus, we must consider

(3)
$$\binom{1}{n} \sum_{i=1}^{n} \alpha_{i} f_{i}(a) > \binom{1}{n} \sum_{i=1}^{n} \alpha_{i} f_{i}(b)$$

•It is easy to see that there are α_i so that (1) holds and (3) fails. Thus, (1) is meaningless.

Motivation for considering different α_i : Machine = person, task is to play football

n=2, $f_1(a)=$ weight of a, $f_2(a)=$ height of a. Then (1) says that the average of a's weight and height is greater than the average of b's weight and height. This could be true with one combination of weight and height scales and

false with another.

Credit:

L: Miguel Castaneda: wikimedia commons R: Keith Allison wikimedia commons (no changes)



Motivation for considering different α_i : Machine = person, task is to play football

n = 2, $f_1(a) =$ weight of a, $f_2(a) =$ height of a. Then (1) says that the average of a's weight and height is greater than the average of b's weight and height. This could be true with one combination of weight and height scales and false with another.

• Conclusion: Be careful warithmetic mean ratings.

•In this context, it is safer to compare *geometric means* (Dalkey).

$$\frac{n}{\sqrt{\prod f_i(a)}} > \sqrt{\prod f_i(b)} \longleftrightarrow \sqrt{\prod \alpha_i f_i(a)} > \sqrt{\prod \alpha_i f_i(b)}$$

all $\alpha_i > 0$.

•Thus, if each f_i is a ratio scale, if individuals can change performance rating scales independently, then *comparison* of geometric means is meaningful while comparison of arithmetic means is not.

Outline

- 1. Theory of Uniqueness of Scales of Measurement/Scale Types
- 2. Meaningful Statements
- 3. Average Machine Performance
- 4. Normalized Performance Scores
- 5. Optimization Problems for Intelligent Machines
- 6. How to Average Scores
- 7. Meaningfulness of Statistical Tests

Normalized Performance Scores

- A widely used method in hardware measurement starts with scoring performance of different machines (systems) under different criteria or benchmarks.
- •The scores on each criterion are normalized relative to the score of one of the machines.
- •The normalized scores are combined by some averaging procedure and normalized scores are compared.
- •The machine with the highest average normalized score is chosen.
- •Fleming and Wallace show that the outcome can depend on the choice of the base system.
- •So it is meaningless in the sense of measurement theory.

CRITERION

	E	F	G	H	I
M R A	417	83	66	39,449	772
C H M I	244	70	153	33,527	368
N E Z	134	70	135	66,000	369

Normalize Relative to Machine R CRITERION

		E	F	G	Н	
		417	83	66	39,449	772
M	R	1.00	1.00	1.00	1.00	1.00
A						
C		244	70	153	33,527	368
H	M	.59	.84	2.32	.85	.48
I						
N		134	70	135	66,000	369
E	Z	.32	.85	2.05	1.67	.45

Take Arithmetic Mean of Normalized Scores CRITERION Arithmetic

		CMILLION					
		E	\mathbf{F}	G	H	I	Mean
		417	83	66	39,449	772	1.00
M	R	1.00	1.00	1.00	1.00	1.00	1.00
A							
C	TN /T	244	70	153	33,527	368	1.01
H	M	.59	.84	2.32	.85	.48	
N		134	70	135	66,000	369	1.07
E	Z	.32	.85	2.05	1.67	.45	1.07
							47

Take Arithmetic Mean of Normalized Scores

			Arithmetic				
		E	\mathbf{F}	G	H	I	Mean
		417	83	66	39,449	772	1.00
M	R	1.00	1.00	1.00	1.00	1.00	1.00
A C		244	70	153	33,527	368	1.01
H I	M	.59	.84	2.32	.85	.48	1.01
N		134	70	135	66,000	369	4 0 -
E	Z	.32	.85	2.05	1.67	.45	1.07
		Concl	uda that	machin	e 7 is he	ot.	48

Conclude that machine Z is best

Now Normalize Relative to Machine M CRITERION

		E	F	G	H	I
		417	83	66	39,449	772
M	R	1.71	1.19	.43	1.18	2.10
A						
C		244	70	153	33,527	368
H	M	1.00	1.00	1.00	1.00	1.00
Ι						
N		134	70	135	66,000	369
E	Z	.55	1.00	.88	1.97	1.00

Take Arithmetic Mean of Normalized Scores CRITERION Arithmetic

		E	\mathbf{F}	G	H	I	Mean	
		417	83	66	39,449	772	1.32	
M	R	1.71	1.19	.43	1.18	2.10	1.52	
A								
C		244	70	153	33,527	368	1.00	
H	M	1.00	1.00	1.00	1.00	1.00	1.00	
I								
N		134	70	135	66,000	369	1.08	
E	Z	.55	1.00	.88	1.97	1.00	1.00	
							50	

Take Arithmetic Mean of Normalized Scores Arithmetic

			CMILLION				Maco
		E	\mathbf{F}	G	H	Ι	Mean
		417	83	66	39,449	772	1.32
M	R	1.71	1.19	.43	1.18	2.10	
A							
C		244	70	153	33,527	368	1.00
H I	M	1.00	1.00	1.00	1.00	1.00	
N		101	- 0	105	66.000	2.60	
E	7	134	70	135	66,000	369	1.08
L	Z	.55	1.00	.88	1.97	1.00	
							51

Conclude that machine R is best

Normalized Scores

- So, the conclusion that a given machine is best by taking arithmetic mean of normalized scores is meaningless in this case.
- Above example from Fleming and Wallace (Communications of the ACM, 1986), data from Heath (1984) (in a computing machine application)
- Sometimes, geometric mean is helpful.

Normalize Relative to Machine R

			Geometric				
		E	\mathbf{F}	G	\mathbf{H}	Ι	Mean
		417	83	66	39,449	772	4.00
M	R	1.00	1.00	1.00	1.00	1.00	1.00
A							
C		244	70	153	33,527	368	.86
H	M	.59	.84	2.32	.85	.48	.00
I							
N		134	70	135	66,000	369	0.4
E	Z	.32	.85	2.05	1.67	.45	.84
		Corr	almd a Ale	at tracet	mont Die	, book	53

Now Normalize Relative to Machine M

			Geometric				
		E	\mathbf{F}	G	H	Ι	Mean
		417	83	66	39,449	772	
M A	R	1.71	1.19	.43	1.18	2.10	1.17
C		244	70	153	33,527	368	
H I	M	1.00	1.00	1.00	1.00	1.00	1.00
N		134	70	135	66,000	369	
E	Z	.55	1.00	.88	1.97	1.00	.99
		Still o	onclude	that tre	atment F	is hest	54

Normalized Scores

- In this situation, it is easy to show that the conclusion that a given machine has highest geometric mean normalized score is a meaningful conclusion.
- Even meaningful: A given machine has geometric mean normalized score 20% higher than another machine.
- Fleming and Wallace give general conditions under which comparing geometric means of normalized scores is meaningful.
- Research area: what averaging procedures make sense in what situations? Large literature.

Normalized Scores

- Aside: The same analysis applies to the question: How do we evaluate alternative possible treatment plans or interventions for a given disease such as COVID-19?
- One common procedure: A number of treatments are compared on different criteria/benchmarks.
- Their scores on each criterion are normalized relative to the score of one of the treatments.
- The normalized scores of a treatment are combined by some averaging procedure and normalized scores are compared.
- If arithmetic means are used, the conclusion is

meaningless.

Message from measurement theory:



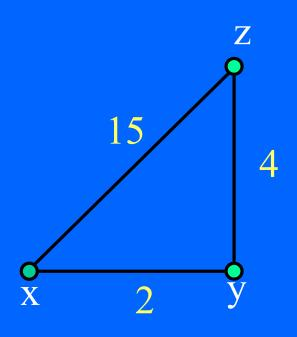
Do not perform arithmetic operations on data without paying attention to whether the conclusions you get are meaningful.

Credit: Fred Roberts

Outline

- 1. Theory of Uniqueness of Scales of Measurement/Scale Types
- 2. Meaningful Statements
- 3. Average Machine Performance
- 4. Normalized Performance Scores
- 5. Optimization Problems for Intelligent Machines
- 6. How to Average Scores
- 7. Meaningfulness of Statistical Tests

Optimization Problems for Intelligent Machines: Shortest Path Problem



Numbers = some sort of weights

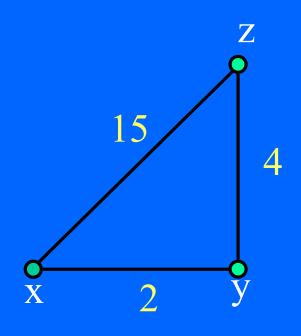
• *Problem: Find the shortest path from x to z.*

Optimization Problems for Intelligent Machines: Shortest Path Problem

• This problem frequently arises in robotics, e.g., in finding a path that is shortest in terms of time or energy expended, and it certainly arises with unmanned vehicles.

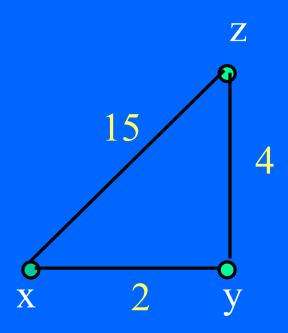


credit: Commons.wikimedia.org, Robobotics (no changes)

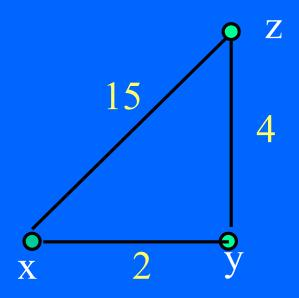


Numbers = some sort of weights

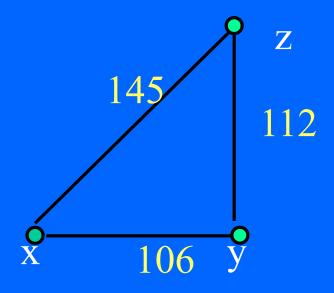
So what is the shortest path from x to z?



- The shortest path from x to z is the path x to y to z.
- Is this conclusion meaningful?
- It is if the numbers define a ratio scale.
- The numbers define a ratio scale if they are distances.



- However, what if the numbers define an interval scale?
- For example, the numbers could be costs in terms of utility (or disutility) assigned to a route, and these might only define an interval scale.

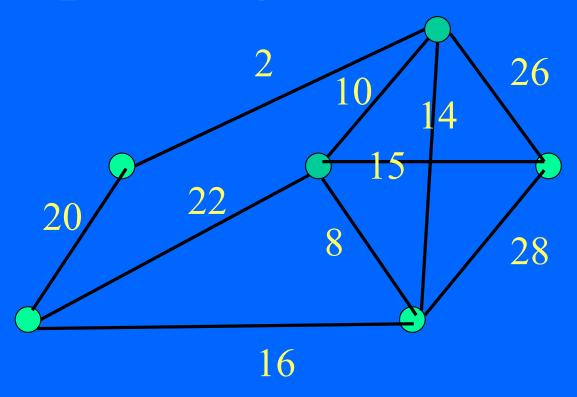


- Consider the admissible transformation $\Phi(x) = 3x + 100$.
- Now we get the above numbers on the edges.
- Now the shortest path is to go directly from x to z.
- The original conclusion was meaningless.

Linear Programming

- The shortest path problem can be formulated as a linear programming problem.
- Thus: The conclusion that A is the solution to a linear programming problem can be meaningless if cost parameters are measured on an interval scale.

Related Example: Minimum Spanning Tree Problem



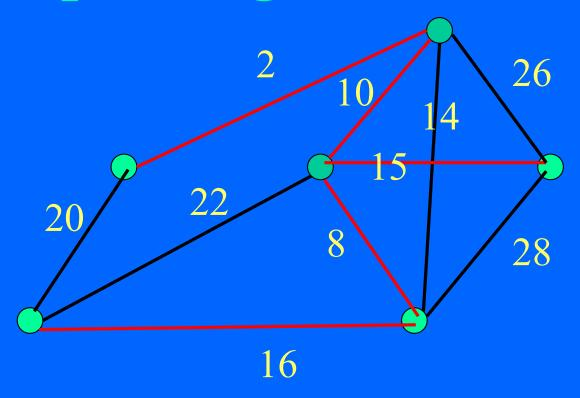
- A spanning tree is a tree using the edges of the graph and containing all of the vertices.
- It is minimum if the sum of the numbers on the edges used is as small as possible.

Related Example: Minimum Spanning Tree Problem

- Minimum spanning trees arise in many applications.
- They arise in construction applications where automated robots pick up and drop off building blocks located at vertices (nodes) of a network.

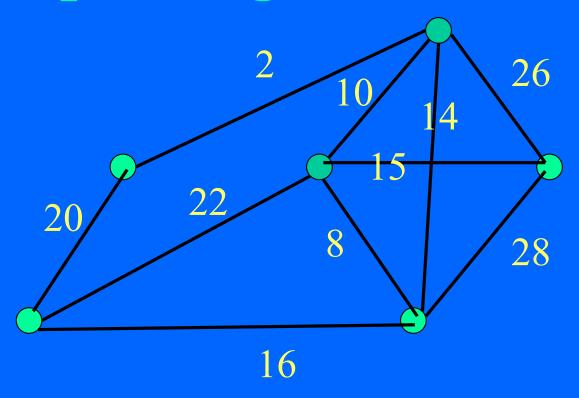


Related Example: Minimum Spanning Tree Problem



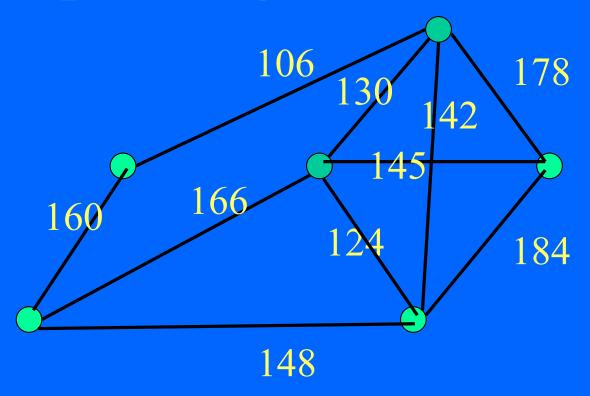
- Red edges define a minimum spanning tree.
- Is it meaningful to conclude that this is a minimum spanning tree?

Related Example: Minimum Spanning Tree Problem



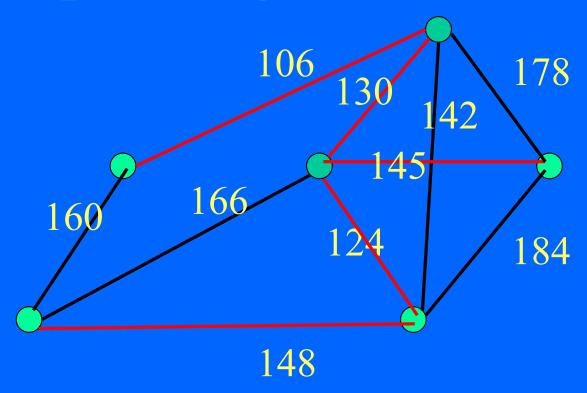
• Consider the admissible transformation $\varphi(x) = 3x + 100$.

Related Example: Minimum Spanning Tree Problem



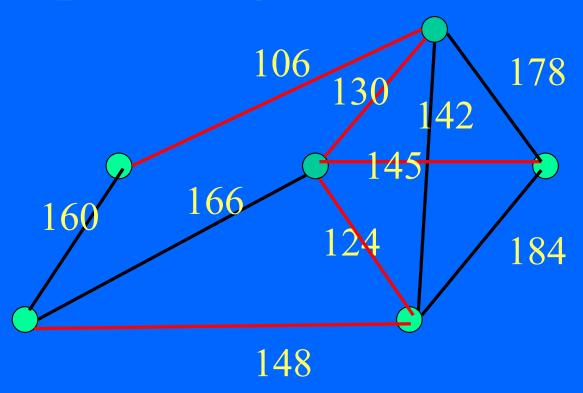
- Consider the admissible transformation $\varphi(x) = 3x + 100$.
- We now get the above numbers on edges.

Related Example: Minimum Spanning Tree Problem



• The minimum spanning tree is the same.

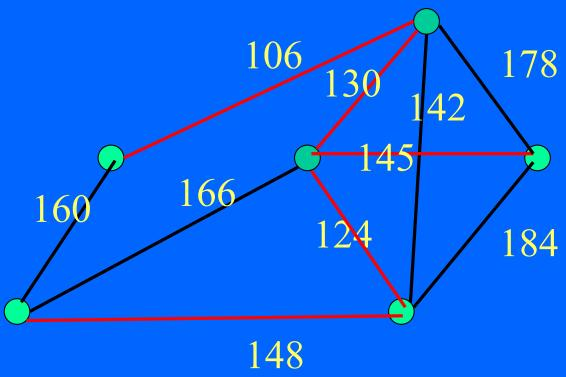
Related Example: Minimum Spanning Tree Problem



- Is this an accident?
- No: By Kruskal's algorithm for finding the minimum spanning tree, even an ordinal transformation will leave the minimum spanning tree unchanged.

 72

Related Example: Minimum Spanning Tree Problem



- Kruskal's algorithm:
 - ✓ Order edges by weight.
 - At each step, pick least-weight edge that does not create a cycle with previously chosen edges.

Related Example: Minimum Spanning Tree Problem

- Many practical decision making problems involve the search for an optimal solution as in Shortest Path and Minimum Spanning Tree.
- Little attention is paid to the possibility that conclusion that a particular solution is optimal may be an accident of the way things are measured.

Outline

- 1. Theory of Uniqueness of Scales of Measurement/Scale Types
- 2. Meaningful Statements
- 3. Average Machine Performance
- 4. Normalized Performance Scores
- 5. Optimization Problems for Intelligent Machines
- 6. How to Average Scores
- 7. Meaningfulness of Statistical Tests

- •Sometimes arithmetic means are not a good idea.
- •Sometimes geometric means are.
- •Are there situations where the opposite is the case? Or some other method is better?
- •Can we lay down some guidelines about when to use what averaging or merging procedure?
- •Let $a_1, a_2, ..., a_n$ be "scores" or ratings, e.g., scores on criteria for evaluating machines.
- •Let $u = F(a_1, a_2, ..., a_n)$
- •F is an unknown averaging function sometimes called a *merging function*, and u is the average or merged score.

An Axiomatic Approach

Theorem (Fleming and Wallace). Suppose $F:(\mathbb{R}^+)^n \to \mathbb{R}^+$ has the following properties:

- (1). **Reflexivity**: F(a, a, ..., a) = a
- (2). **Symmetry**: $F(a_1,a_2,...,a_n) = F(a_{\pi(1)},a_{\pi(2)},...,a_{\pi(n)})$ for all permutations π of $\{1,2,...,n\}$
- (3). Multiplicativity:

$$F(a_1b_1,a_2b_2,...,a_nb_n) = F(a_1,a_2,...,a_n) F(b_1,b_2,...,b_n)$$

Then F is the geometric mean. And conversely.

Unknown function $u = F(a_1, a_2, ..., a_n)$

Luce's idea ("Principle of Theory Construction"): If you know the scale types of the a_i and the scale type of u and you assume that an admissible transformation of each of the a_i leads to an admissible transformation of u, you can derive the form of F.

(We will disregard some of the restrictions on applicability of this principle, including those given by Luce.)

This gets us into functional equations.

A Functional Equations Approach

Example: u = F(a). Assume a and u are ratio scales.

- Admissible transformations of scale: multiplication by a positive constant.
- •Multiplying the independent variable by a positive constant α leads to multiplying the dependent variable by a positive constant A that depends on α .
- •This leads to the functional equation:

(&)
$$F(\alpha a) = A(\alpha)F(a), A(\alpha) > 0.$$

•This leads to the functional equation:

(&)
$$F(\alpha a) = A(\alpha)F(a), \ \alpha > 0, \ A(\alpha) > 0.$$

By solving this functional equation, Luce proved the following theorem:

Theorem (Luce 1959): Suppose the averaging function F is continuous and suppose a takes on all positive real values and F takes on positive real values. Then if F satisfies (&),

$$F(a) = ca^k$$

Thus, if both the independent and dependent variables are ratio scales, the only possible way to relate them is by a power law.

The Possible Scientific Laws

- This result is very general.
- It can be interpreted as limiting in very strict ways the "possible scientific laws"
- Other examples of power laws:
 - $-V = (4/3)\pi r^3$ Volume V, radius r are ratio scales
 - Newton's Law of gravitation: $F = G(mm^*/r^2)$, where F is force of attraction, G is gravitational constant, m,m^* are fixed masses of bodies being attracted, r is distance between them.
 - Ohm's Law: Under fixed resistance, voltage is proportional to current (voltage, current are ratio scales)

A Functional Equations Approach

Example: $a_1, a_2, ..., a_n$ are independent ratio scales, u is a ratio scale.

$$F: (\mathbb{R}^+)^n \to \mathbb{R}^+$$

$$F(a_1, a_2, ..., a_n) = u \rightarrow F(\alpha_1 a_1, \alpha_2 a_2, ..., \alpha_n a_n) = \alpha u,$$

$$\alpha_1 > 0$$
, $\alpha_2 > 0$, $\alpha_n > 0$, $\alpha > 0$, α depends on $\alpha_1, \alpha_2, ..., \alpha_n$.

•Thus we get the functional equation:

(*)
$$F(\alpha_1 a_1, \alpha_2 a_2, ..., \alpha_n a_n) = A(\alpha_1, \alpha_2, ..., \alpha_n) F(a_1, a_2, ..., a_n)$$
,

$$A(\alpha_1,\alpha_2,\ldots,\alpha_n) > 0$$

A Functional Equations Approach

(*)
$$F(\alpha_1 a_1, \alpha_2 a_2, ..., \alpha_n a_n) = A(\alpha_1, \alpha_2, ..., \alpha_n) F(a_1, a_2, ..., a_n),$$

 $A(\alpha_1, \alpha_2, ..., \alpha_n) > 0$

Theorem (Luce 1964): If $F: (\mathbb{R}^+)^n \to \mathbb{R}^+$ is continuous and satisfies (*), then there are $\lambda > 0, c_1, c_2, ..., c_n$ so that

$$F(a_1,a_2,...,a_n) = \lambda a_1^{c_1} a_2^{c_2} ... a_n^{c_n}$$

$$\lambda, c_1, c_2, ..., c_n$$
 constants

$$F(a_1,a_2,...,a_n) = \lambda a_1^{c_1} a_2^{c_2} ... a_n^{c_n}$$

Theorem (Aczél and Roberts 1989): If in addition F satisfies reflexivity and symmetry, then $\lambda = 1$ and $c_1 = c_2 = \dots = c_n = 1/n$, so F is the geometric mean.

Sometimes You Get the Arithmetic Mean

Example: $a_1, a_2, ..., a_n$ interval scales with the same unit and independent zero points; u an interval scale.

Functional Equation:

(****)
$$F(\alpha a_1 + \beta_1, \alpha a_2 + \beta_2, ..., \alpha a_n + \beta_n) =$$

 $A(\alpha, \beta_1, \beta_2, ..., \beta_n) F(a_1, a_2, ..., a_n) + B(\alpha, \beta_1, \beta_2, ..., \beta_n)$
 $A(\alpha, \beta_1, \beta_2, ..., \beta_n) > 0$

Functional Equation:

(****)
$$F(\alpha a_1 + \beta_1, \alpha a_2 + \beta_2, ..., \alpha a_n + \beta_n) =$$

 $A(\alpha, \beta_1, \beta_2, ..., \beta_n) F(a_1, a_2, ..., a_n) + B(\alpha, \beta_1, \beta_2, ..., \beta_n)$
 $A(\alpha, \beta_1, \beta_2, ..., \beta_n) > 0$

Solutions to (****) (Even Without Continuity Assumed) (Aczél, Roberts, and Rosenbaum):

$$F(a_1,a_2,...,a_n) = \sum_{i=1}^{n} \lambda_i a_i + b$$

 $\lambda_1, \ \lambda_2, ..., \ \lambda_n, b$ arbitrary constants

$$F(a_1,a_2,...,a_n) = \sum_{i=1}^{n} \lambda_i a_i + b$$

Theorem (Aczél and Roberts):

(1). If in addition F satisfies reflexivity, then

$$\sum \lambda_i = 1, b = 0$$

(2). If in addition F satisfies reflexivity and symmetry, then $\lambda_i = 1/n$ for all i, and b = 0, i.e., F is the arithmetic mean.

How Should We Average Scores? Meaningfulness Approach

- •While it is often reasonable to assume you know the scale type of the independent variables $a_1, a_2, ..., a_n$, it is not so often reasonable to assume that you know the scale type of the dependent variable u.
- •However, it turns out that you can replace the assumption that the scale type of u is xxxxxxxx by the assumption that a certain statement involving u is meaningful.

Back to Earlier Example: $a_1, a_2, ..., a_n$ are independent ratio scales. Instead of assuming u is a ratio scale, assume that the statement

$$F(a_1,a_2, ..., a_n) = kF(b_1, b_2, ..., b_n)$$

is meaningful for all $a_1, a_2, ..., a_n, b_1, b_2, ..., b_n$ and k > 0. Then we get the same results as before:

Theorem (Roberts and Rosenbaum 1986): Under these hypotheses and continuity of F,

$$F(a_1,a_2,...,a_n) = \lambda a_1^{c_1} a_2^{c_2} ... a_n^{c_n}$$

If in addition F satisfies reflexivity and symmetry, then F is the geometric mean.

Outline

- 1. Theory of Uniqueness of Scales of Measurement/Scale Types
- 2. Meaningful Statements
- 3. Average Machine Performance
- 4. Normalized Performance Scores
- 5. Optimization Problems for Intelligent Machines
- 6. How to Average Scores
- 7. Meaningfulness of Statistical Tests

Meaningfulness of Statistical Tests

(joint work with Helen Marcus-Roberts)

- •For > 50 years: considerable disagreement on limitations scales of measurement impose on statistical procedures we may apply.
- •Controversy stems from Stevens (1946, 1951, 1959, ...):
 - Foundational work
 - Developed the classification of scales of measurement
 - Provided rules for the use of statistical
 procedures: certain statistics are inappropriate at
 certain levels of measurement.

Meaningfulness of Statistical Tests

- •The application of Stevens' ideas to *descriptive* statistics has been widely accepted
- •Application to *inferential statistics* has been labeled by some a *misconception*.

- •P = population whose distribution we would like to describe.
- •Capture properties of P by finding a descriptive statistic for P or taking a sample S from P and finding a descriptive statistic for S.
- •Our examples suggest: certain descriptive statistics appropriate only for certain measurement situations.
- •This idea originally due to Stevens.
- •Popularized by Siegel in his well-known book *Nonparametric Statistics* (1956).

- •Our examples suggest the principle: Arithmetic means are "appropriate" statistics for interval scales, medians for ordinal scales.
- •Other side of the coin: It is argued that it is *always* appropriate to calculate means, medians, and other descriptive statistics, no matter what the scale of measurement.

Frederic Lord: Famous football player example. "The numbers don't remember where they came from."

- •I agree: It is *always* appropriate to *calculate* means, medians, ...
- •But: Is it appropriate to make certain statements using these descriptive statistics?

- •My position: It is usually appropriate to make a statement using descriptive statistics iff the statement is meaningful.
- •A statement that is true but meaningless gives information that is an accident of the scale of measurement used, not information that describes the population in some fundamental way.
- •So, it is appropriate to calculate the mean of ordinal data
- •It is just not appropriate to say that the mean of one group is higher than the mean of another group.

- •Stevens' ideas have come to be applied to inferential statistics -- inferences about an unknown population P.
- •They have led to such principles as the following:
- (1). Classical <u>parametric tests</u> (e.g., t-test, Pearson correlation, analysis of variance) are inappropriate for ordinal data. They should be applied only to data that define an interval or ratio scale.

(2). For ordinal scales, non-parametric tests (e.g., Mann-Whitney U, Kruskal-Wallis, Kendall's tau) can be used.

Not everyone agrees. Thus: Controversy

My View:

- •The validity of a statistical test depends on a *statistical model*
 - This includes information about the distribution of the population and about the sampling procedure.
- •The validity of the test does not depend on a *measurement model*
 - This is concerned with the admissible transformations and scale type.

- •The scale type enters in deciding whether the hypothesis is worth testing at all is it a meaningful hypothesis?
- •The issue is: If we perform admissible transformations of scale, is the truth or falsity of the hypothesis unchanged?
- •Example: Ordinal data. Hypothesis: Mean is 0. Conclusion: This is a meaningless hypothesis.

- •Can we test meaningless hypotheses?
- •Sure. But I question what information we get outside of information about the population as measured.

More details: Testing H₀ about P:

- 1). Draw a *random sample* S from P.
- 2). Calculate a *test statistic* based on *S*.
- 3). Calculate probability that the test statistic is what was observed given H_0 is true.
- 4). Accept or reject H_0 on the basis of the test.

- •Calculation of probability depends on a *statistical model*, which includes information about the distribution of *P* and about the sampling procedure.
- •But, validity of the test depends only on the statistical model, not on the measurement model.

- Thus, you can apply parametric tests to ordinal data, provided the statistical model is satisfied.
- Model satisfied if the data is normally distributed.
- Where does the scale type enter?
- In determining if the hypothesis is worth testing at all. i.e., if it is meaningful.

• For instance, consider ordinal data and

 H_0 : mean is 0

- •The hypothesis is meaningless.
- But, if the data meets certain distributional requirements such as normality, we can apply a parametric test, such as the t-test, to check if the mean is 0.

Closing Comments

- Meaningfulness of statistical tests: There are considerable limitations that meaningfulness places on conclusions from statistical tests
 - Descriptive statistics reasonably well accepted
 - Inferential statistics considerable "discussion"

Closing Comments

Message: Do not perform arithmetic operations on data without paying attention to whether the conclusions you get are meaningful.

Questions: froberts@dimacs.rutgers.edu

Credit: Toby Hudson, wikimedia commons (no changes)

